

Équipements Industriels Joliette inc.

1295, De Lanaudière Joliette, QC J6E 3N9

Tel.: 450 756.0564 800 567.5247 Fax: 450 756.8859

info@eij.ca www.eij.ca

MATERIAL HANDLING & WAREHOUSE EQUIPMENT PROMOTION

1/2" POLYPROPYLENE STRAPPING KIT

- Easy to use, efficient system for packaging, bundling and palletizing
- Contains:
 - 1 **PF985** 1/2" x 5600', 750-lb. strength polypropylene strapping
 - 1 **PE555** dispenser
 - 1 **PA555** 1/2" polypropylene sealer
 - 1 PC939 polypropylene and polyester tensioner
 - 1 **PF408** 1/2" open seals, 2000/box



Model	Promo
No.	Price
PD023	628.00

BRUTE STORAGE TOTES WITH LIDS

• Material: Polypropylene





Model No.	Cap. Ibs.	D"		.A. Dii W"		н"	Promo Price
GREY							
CF681	112	27.88	х	16.5	х	10.7	59.80
CF682	160	27.88	х	17.38	х	15.13	72.30
WHITE							
JD657	160	27.88	х	17.38	х	15.13	72.30

1/2" STEEL STRAPPING SYSTEM

- Easy-to-use, efficient system provides maximum strength packaging, bundling and palletizing
- Contains open seals for flat surfaces
- Contains:
 - 1 **PF404** 1/2" x 0.20"
 - steel strapping
 1 PC446 cutter 3/8" 1 1/4"
 - 1 PC938 3/8" to 3/4" wide standard tensioner
 - 1 PA550 1/2" wide sealer for open seals
 - 1 **PF408** 1/2" wide open seals 2000/box


Model	Promo
No.	Price
DR65/L	872 00



BULK STACKING CONTAINER

- Heavy-duty all-welded construction
- Mesh containers use $2" \times 2" \times 10$ gauge wire mesh
- All containers use a 13-gauge corrugated sheet steel base
- 2" x 2" x 3/16" angle posts
- No. of Drop Gates: 1
- Weight: 130 lbs.
- Usable height: 24"





Model	Cap.		0	.A. Di	m.		Promo
No.	lbs.	D"	x	W"	x	H"	Price
CF450	3000	40.5	х	34.5	х	30	608.00

COLLAPSIBLE BULK CONTAINER

- 2 drop gates knock-down with ease
- Quickly collapsed, folded, and stacked for convenient transportation
- Material: High-density polyethylene (HDPE)
 - O.A. Dim.: 47.2" L x 39.4" W x 39.4" H
 - Folded Height: 14.2"
 - Weight capacity: 2000 lbs.
 - Colour: Grey



KLETON

Lid sold separately



Model No.	Description	Promo Price
CF862	Container	636.00
CF863	Lid	79.96

STACK & NEST PALLETOTE BOXES

- Nestable for efficient storage and transport, stackable with and without lids
- All plastic construction won't rust, dent, chip, or peel
- Heat resistant up to 130° F and as low as -10° F
- Rounded corners and smooth surfaces are easy to clean
- Colour: Grey



Model		0		Promo		
No.	W"	x	D"	x	H"	Price
CF683	15.5	х	19.5	х	10	67.10
CF684	15.5	х	19.5	х	13	<i>7</i> 8.50
CF685	19.5	х	23.5	х	10	89.30

PLASTIC DAIRY CASE

- Reusable case maintains its shape and performance through stacking, pressure washing and transportation • Universally compatible
 - Outside dim.: 13-1/10" W x 13-1/10" D x 11" H
 - Capacity: 40 lbs.
 - FDA-Approved
 - Colour: Black



ORBIS

CF932	16.99
Model No.	Promo Price

COLLAPSIBLE WIRE CONTAINER

- Welded, mesh wire maximizes visibility and ventilation
- Can be stacked up to 4 high
- Features a drop gate for easy access to products
- Equipped with 4 caster plates that are compatible with all KLETON casters
- Capacity: 4000 lbs.
- Overall Dimensions: 40" W x 48" D x 42" H
- No. of Drop Gates: 1
- Collapsed height: 9"

CG021	499.00
Model No.	Promo Price



KL	MOTE

JUMBO PLASTIC BINS

- Extra-large size provides massive amount of storage capacity
- Guaranteed unbreakable and distortion-free from -40°C to 120°C
- Unaffected by oil, alkaline and most acids
- Nesting design allows for minimal storage space when not in use
- Capacity: 200 lbs.
- Outside Width: 15-1/2"
- Outside Depth: 25"
- Outside Height: 13"



Colour	Promo Price
Blue	49.90
Green	49.90
	Blue

PLASTIC LATCH CONTAINERS

- Feature heavy-duty latches on each end that snap lock providing a tight and secure fit
- Injection molded from durable, high impact polypropylene
- Outside Dimensions: 15-7/8" W x 21" D x 7-3/4" H
- Capacity: 50 lbs.
- Volume: 7 gallons







Lids sold

seperately

QUANTUM ^{TI} STORAGE SYSTEMS

Model No.	Description	Promo Price
CG053	Black Container	14.89
CG054	Clear Container	17.49
CG055	Black Lid	13.49
CG056	Clear Lid	14.89

ALL-WELDED DEEP HI-BOY **STORAGE CABINETS** • 4 fully adjustable shelves Includes recessed handle and cylinder lock 36" W x 24" D x 72" H Material: Steel



FJ882

Model

No.

FJ882

FJ884

Shelf Capacity: 150 lbs. evenly distributed

FJ884

824.00



STORAGE CABINETS

Colour

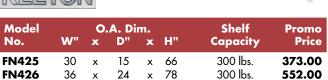
Black

Charcoal

- Designed for easy assembly
- One-piece base serves as additional shelf
- Locking handle for added security
- No. of Shelves: 4
- Colour: Grey
- Material: Steel







COMBINATION STORAGE CABINETS

- Made of cold rolled steel sheets of commercial quality
- Features one wide shelf, 5 half shelves, and a hanging section with rod
- Dimensions: 36" W x 18" D x 72" H
- No. of Shelves: 6
- Shelf Capacity: 150 lbs.
- Assembly Type: Welded (Assembled)







READY TO ASSEMBLE STEEL LOCKERS

- Ships knocked down, ready to assemble with nuts and bolts included
- 16-gauge frames, 24-gauge body and shelves
- Double pan construction doors, 20-gauge outer and 24-gauge inner pans on single and double tier lockers
- Stainless steel recessed padlock handles
- Durable powder-coated grey paint finish
- Number plates available separately
- Single tier dim.: 12" W x 18" D x 72" H
- Double tier door height: 33 1/4"
- Lockerettes door height: 11"











Tier

Double **Tier**

Lockerettes

Model No.	Bank of	Weight lbs.	Promo Price	
SINGLE TIER				
FL362	1	<i>51.7</i>	198.00	
FL363	2	96	348.00	
FL364	3	139	506.00	
DOUBLE TIER				
FL366	1	53.9	213.00	
FL367	2	98	375.00	
FL368	3	141	561.00	
LOCKERETTES				
FL370	1	60	304.00	
FL371	3	108	579.00	
FL372	3	159	865.00	

HEAVY-DUTY SHELVING

- Open style shelving provides clear access from all four sides
- Excellent storage for heavy materials
- Shelf capacity is based on evenly distributed loads
- Kit Type: Starter
- No. of Shelves: 5
- Material: Steel
- Shelving Unit Type: Bolted
- Colour: Grey



RN772

Model No.	w"	О. Х	.A. Di D"		н"	Shelf Capacity	Promo Price
RN772	36	х	18	х	72	3000 lbs.	502.00
RN773	48	х	18	х	72	3000 lbs.	604.00
RN774	60	х	18	х	72	3000 lbs.	770.00
RN775	36	х	24	х	72	3000 lbs.	612.00
RN776	48	х	24	х	72	3000 lbs.	<i>7</i> 31.00
RN777	60	х	24	х	72	3000 lbs.	979.00

KLETON



GREEN EPOXY WIRE SHELVING UNITS

- Ideal for use in wet environments, because of its superior rust resistance
 - Shelves can be adjusted at precise 1" intervals

RL649

• 4 shelves

• Shelf capacity: 800 lbs. evenly distributed



	0.0, 0
TON	 NSF certifie

Model			Promo				
No.	Туре	W"	x	D"	x	Н"	Price
RL648	Starter	36	х	18	х	63	194.00
RL649	Add-on	36	х	18	х	63	179.00
RL650	Starter	48	х	18	х	63	221.00
RL651	Add-on	48	х	18	х	63	208.00
					х	63	

WIRE BASKET SHELVING UNITS



- Basket shelves help to keep items organized and visible, while preventing items from falling off the shelves
- · Open wire provides optimal airflow
 - and helps to reduce dust Additional baskets available
 - Kit Type: Starter • Shelf Capacity: 400 lbs.

 - Overall Capacity: 1000 lbs.
 - No. of Shelves: 5

KLETON

Model	D	im	Promo			
No.	W"	x	D"	x	Н"	Price
RN609	36	х	18	х	74	659.00
RN610	48	х	18	Х	74	795.00
RN611	48	х	24	х	74	995.00



HEAVY-DUTY BOLTLESS

• Modular design allows the unit to be set up as a shelving unit or as work bench

> • Includes five Medium-Density Fiberboard (MDF) shelve's

• Shelves snap into place quickly and easily



RN455

 Material: Steel • Height: 72"

KLETON

• Style: Open • Shelf Capacity: 1200 lbs.

Model No.	Width"	Depth"	Promo Price
RN455	36	18	178.00
RN456	36	24	194.00
RN457	48	18	203.00
RN458	48	24	233.00

RN589

SLANTED WIRE SHELVING UNITS

Slanted shelving allows for better visibility of stored items

NSF certified

Shelf Capacity: 400 lbs.

Overall Capacity: 1000 lbs.

Includes: (3) slanted shelves and (2) flat shelves

Model	D	im	Promo			
No.	W"	x	D"	x	Н"	Price
RN589	36	х	18	х	63	346.00
RN590	48	х	18	х	63	401.00
RN591	48	х	24	х	63	491.00



WIDE SPAN RECORD STORAGE SHELVING

- Efficiently organize and store all records in a single information retrieval center
- 12-gauge steel posts and beams and wire mesh decks provide maximum strength
- Easy to install with snap together shelf beams, no nuts and bolts
- Wire mesh decking allows for increased flow and circulation
- Shelf Capacity: 1340 lbs.
- Frame Colour: Grey



RN587	
н"	Promo Price
60 60	427.00 349.00

Model No.	Kit Type	No. of Shelves			ensi D"			Promo Price
RN577	Starter	3	42	х	18	х	60	427.00
RN585	Add-On	3	42	х	18	х	60	349.00
RN578	Starter	3	42	х	32	х	60	540.00
RN586	Add-On	3	42	х	32	х	60	438.00
RN579	Starter	4	42	х	18	х	84	558.00
RN587	Add-On	4	42	х	18	х	84	460.00
RN580	Starter	4	42	х	32	х	84	694.00
RN588	Add-On	4	42	х	32	х	84	572.00

RN579

ROLLING STEP LADDERS

- Without handrails
- Ideal wherever there is a need to reach bulky materials
- Casters retract under operator's weight, rubber feet drop down
- Platform Depth: 16"
- Frame Material: Steel
- Step Type: Perforated
- Certification(s): CSA certified to the ANSI standard A14.7
- Capacity: 300 lbs.
- Durable Kleton blue enamel finish



Model No.	No. of Steps	To H"	p St x	ep D"	Base Depth"	Promo Price
MA612	2	19	х	16	26	285.00
MA613	3	28	х	16	30	314.00

TILT-N-ROLL LADDERS

- · Balanced design allows ladder to tilt into the rolling position
- 1-piece all-welded steel construction
- 30" high rails with 22" wide expanded metal steps
- Oversize 22" x 24" top step for easier worker movement
- Step Type: Expanded Metal

3

- Step Depth: 8"
- Overall Width: 25"
- Rise Height: 9"

Model

MD603

MD604

No.

Capacity: 300 lbs.



38

FEATHERLITE



MD603

3400 SERIES INDUSTRIAL EXTRA **HEAVY-DUTY STEP LADDER**

50

• High strength to weight ratio provides an economical alternative for general contract work

Super tough copolymer top for strength and durability

 Wide 3" slip-resistant serrated aluminum steps for safe climbing

68

Rugged outside zinc coated steel spreader arms

Nominal Height: 6'

569.00

- Capacity: 300 lbs.
 - Base Width: 21"
 - Base Depth: 43"
 - ANSI Type: 1A • CSA Grade: 1A
- Highest Standing Point: 45"
 - Open Height: 68"

VC243	273.00
Model	Promo
No.	Price

PORTABLE FOLDING LADDERS

Foldable locking design saves on storage space when not in use

Welded construction

Easy to maneuver

58° slope, 7" deep steps for easy climbing

Perforated step

Frame Material: Steel

- Platform Depth: 7"
- Step Width: 16"
- Open Width: 24"
- Maximum capacity: 350 lbs.
- VS437 Folded Dimensions: 24"W x 10"L x 52"H
- VS438 Folded Dimensions: 24"W x 10"L x 65"H



Model No.	No. of Steps	Platform Height"	Open Length"	Promo Price
VC437	3	30	23	236.00
VC438	4	40	30	279.00

STEP STOOL LADDER

VC437

• Aluminum ladder cart is ideal for home, office or store use

• Strong and lightweight aluminum construction

Converts from a step stool into a hand truck

Hand truck nose plate measures 15" wide

• No. of Steps: 3

BIOS living

 Overall Dimensions: 20" L x 18" W x 38-1/2" H

Hand Truck Capacity: 132 lbs.

• Step Stool Capacity: 330 lbs.

• Ladder Dimension: 14" x 32" x 47"

• Step Rise: 10"

• Trolley Dimensions: 14-1/2" x 16-1/2" x 50"

No.	Price
MO009	149.00
Model	Promo

INDUSTRIAL HEAVY-DUTY PLATFORM STEPLADDER (6500 SERIES)

- Durable non-conductive "C" channel side rails in high visibility safety yellow
- Large safe and comfortable standing platform, 14" x 18"
- Wide 3" slip-resistant serrated aluminum steps for safe climbing
- Rugged outside zinc coated steel spreader arms
- Nominal Height: 4'
- Material: Fibreglass
- Platform Height: 24"
- Capacity: 300 lbs.
- Base Width: 21"
- Base Depth: 30"
- ANSI Type: 1A
- CSA Grade: 1A
- Open Height: 46"









PALLET TRUCK CHOCK

- · Reduce freight claims and trailer damage caused by runaway pallet trucks
 - Roll the pallet truck's wheels up the incline into the holding area
 - The pallet jack stop functions on any surface without slipping
 - Material: Rubber
 - Colour: Black
 - Dimensions:

345 mm x 295 mm x 55 mm

Model	Promo
No.	Price
KI297	49.90



PALLET TRUCK CADDY

• Durable molded plastic Economical product will convert a standard pallet truck into a portable workstation in minutes

• Includes: Tool pockets on each side, pen and pencil tray, clipboard holder, built-in cup or can holder, and storage compartment

 Overall dimensions: 16-1/4" W x 7-3/4" D x 18-5/8" H



Model	Promo
No.	Price
MN368	98.50

HEAVY-DUTY BRAKE PALLET TRUCK

- · Heavy-duty polyurethane tread bonded to cast iron core steering wheels and rollers provide superior performance
 - Constructed with a hand brake
 - Fork Length: 48"
 - Fork Width: 6.25"
 - Frame Width: 27"
 - Capacity: 5500 lbs.
 - Frame Material: Steel
 - Raised Height: 7.75"
 - Lowered Height: 2.9"
 - 2-year limited warranty

MP611	591.00
Model No.	Promo Price

DIGITAL SCALE PALLET TRUCK

 Permits the weighing of skids and containers while handling them Mettler Toledo digital cUL approved scale offers

maximum precision on load weights

 Heavy-duty polyurethane tread bonded to cast iron core steering wheels and rollers provide superior performance

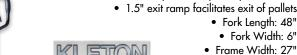
- Nylon roller facilitates entry and exit of pallets
 - Fork Length: 44-1/2"
 - Fork Width: 6-5/8" Frame Width: 27"
 - · Capacity: 4400 lbs.
 - Frame Material: Steel
 - Raised Height: 7-11/16"
 - Lowered Height: 3"
 - 2-year limited warranty

MN705	2199.00
No.	Pric

LOW PROFILE HYDRAULIC PALLET TRUCK

• Permits the handling of pallets and containers that are lower than the standard height

· Heavy-duty polyurethane tread bonded to cast iron core steering wheels and all steel rollers provide superior performance



· Capacity: 3300 lbs.

- Frame Material: Steel Raised Height: 5.5"
 - Lowered Height: 2"
- 2-year limited warranty

MN061	608.00
Model	Promo
No.	Price

6' LONG FORK HYDRAULIC **PALLET TRUCKS**

 Heavy-duty polyurethane tread bonded to cast iron core steering wheels and rollers provide superior performance • Nylon exit roller facilitates entry and exit of pallets



Frame Width: 27"

· Capacity: 5500 lbs.

• Frame Material: Steel Raised Height: 7.625"

Lowered Height: 3"

2-year limited warranty



DOCK LIGHT

- Built-in on-off switch
- Durable stainless steel cage for better protection of the light

Bracket mounted for easy installation

Arm sections are adjustable in all directions

Extended Arm Length: 40"

Lamp Type: LED

Wattage: 50W

Head Type: Metal

Lumens: 5500

AURØRA

__ TOOLS _

Model Promo No. Price

XI316 287.00

• LED array rated for 50 000 hours

• 40" full extension arm with five pivot points

Rated for outdoor use

• 10' power cord with 5-15P plug

Certified for sale in Canada by an accredited certification body



XD022	297.00
Model No.	Promo Price
At a shall	B



LED STOP & GO LIGHTS

- Simple, reliable and cost-effective warning system that reduces the risk of accidents around the loading dock
- Safety yellow polypropylene housing will not rust, pit, dent or corrode
- Integral eyebrow-type sun visors create extended visibility
- Mounting holes conform to standard building specifications
- Units can be used indoors or outdoors
- Dimensions: 6-3/8" W x 3-3/4" D x 11-3/8" H
- Lens Diameter: 4-1/4"
- Voltage: 115 V



XC102



Model No.	Description	Promo Price
XC102	Stop & Go – w/o flasher or switch	189.00
XC105	Stop & Go – w/flasher & switch	239.00
XC108 Stop	o & Go – Set, including one of each of the abo	ve 395.00

ICE CHOCK

- Formed steel
- "Tooth" like bottom assures reliable grip
- Lightweight and dependable
- Maximum holding power for snow and ice
- Powder-coated safety yellow finish for high visibility
- Max. Tire Diameter: 20"
- Dimensions:
- 8" W x 10-1/2" D x 9-1/4" H
- Weight: 9 lbs.



KLETON

KH964	43.59	
Model	Promo	
No.	Price	

LAMINATED RUBBER CHOCK

- Designed to fit curvature of tire for a strong grip
- Extra heavy duty laminated rubber and steel construction for use with heavy utility trucks and equipment
- Load capacity: Up to 40 000 lbs.
- Max. Tire Diameter: 35'
- Overall Dim.: 8" W x 8" D x 8" H



KLETON

No.	Price
KH603	50.90
Model	Promo

URETHANE WHEEL CHOCK

- · Safety orange for greater visibility
- Moulded-in hole through width of chock for attaching security chain (chain sold separately)
- Max. Tire Diameter: 35'
- Overall Dim.: 8" W x 11" D x 8" H



KLETON

Model	Promo
No.	Price
KH897	46.90

LIGHT-DUTY UTILITY CARTS

- Durable plastic construction
- Flat shelves with retaining beaded edges
 - No. of Shelves: 3
 - 4" swivel non-marking casters
 - 19" W x 34" D x 38" H
 - · Capacity: 200 lbs. evenly distributed





ML364

Rubbermaid	l
Commercial Products	

Model No.	Colour	Promo Price
MH223	Platinum	342.00
ML364	Black	342.00

WIRE MESH OFFICE MAIL CART

- Ideal for carrying hanging folders, packages and office supplies • Comes with three wire dividers and two removable baskets
 - Capacity: 250 lbs.
 - Overall Dimensions: 42" L x 23" D x 38" H
 - No. of Shelves: 2
 - Cart Material: Chrome Plated



479.00



MO843

SHELF & PLATFORM TRUCK

- An efficient 2-in-1 shelf and platform truck design
- Features two front corner bumpers and a removable 11-gauge top shelf to convert to a platform truck
- Two rigid and two swivel bolted-on 5" non-marking rubber casters

MH223

- Durable Kleton blue enamel finish
- Capacity: 1300 lbs., 500 lbs. top shelf/800 lbs. bottom shelf evenly distributed
- Cart Material: Steel
- Overall Dimensions: 24" W x 36" D x 40" H

No.	Price
Model	Promo





MOBILE SERVICE CART

- Louvered panel for small parts bins and lockable drawer for supplies
- Two 14 gauge steel shelves welded to 1-1/2" x 1-1/2" x 1/8" steel posts
- 1" diameter tubular handle
- Two rigid and two swivel with brake bolted-on 5" non-marking rubber casters
- Capacity: 1200 lbs.
- Overall Dim.: 24" W x 40" D x 57" H
- Lip Configuration: Lip Down, Lip Up
- Wheel Material: Blue Rubber
- Construction: All-Welded

MN396	667.00
Model	Promo
No.	Price



HEAVY-DUTY SHELF CARTS

- Versatile for all material transport
- Cart constructed from 14-gauge steel shelves welded to 1-1/2" \times 1-1/2" \times 1/8" steel angle posts
 - 1" diameter tubular steel handle
 - Shelves available with a 1-1/2"
 - lip configured up or down • 2 rigid and 2 swivel
 - bolted-on 5" non-marking casters • Capacity: 1200 lbs.
- Overall Dim.: 24" W x 51" D x 61" H
 - · Cart Material: Steel
 - Construction: All-Welded Wheel Material: Rubber
 - Lip Promo

No.	Shelves	Configuration	Price
MB472	4	Lip Up	591.00
MB478	5	Lip Down	667.00

MB472

No. of

Model

HEAVY DUTY SHELF CART WITH DRAWER

- Cart constructed from 14-gauge steel shelves welded to 1-1/2" x 1-1/2" x 1/8" steel angle posts
- 1" diameter tubular steel handle
- Drawer dimensions: 15-1/4" W x 20" L x 6" H, 100-lb. capacity
- Two rigid and two swivel bolted-on 5" non-marking casters
- Capacity: 1200 lbs.
- Overall Dimensions: 24" W x 39" D x 36" H
- Wheel Material: Rubber
- Construction: All-Welded
- No. of Drawers: 1



MH255	535.00
Model	Promo
No.	Price



PLASTIC PLATFORM TRUCKS

- HDPE-molded structural plastic for strength and long-term durability
 - · Lightweight, easy to clean, chemical resistant and resists damage from long-term exposure to weather conditions
 - Non-skid deck surface
 - Removable steel handle
 - Handle Height: 39"
 - Capacity: 2000 lbs.
 - Wheel Diameter: 8"
 - Wheel Type: Mold-on Rubber
 - Deck Height: 11"
 - · Colour: Grey & Blue

MN428		
Deck	Deck	Promo
Width"	Length"	Price
24	48	961.00
30	60	11 <i>7</i> 6.00
	Deck Width"	Deck Deck Width" Length"

ALUMINUM PLATFORM TRUCKS

• 40% lighter on average, than steel or wood-and-steel platform trucks • Corrosion resistant for extra long life

ML934

- · Box frame made of high strength all-welded aluminum channel
 - · Corner sockets at both ends allow handles to be used on either end of the truck



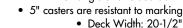
- Capacity: 3400 lbs.
- Caster Placement: Corner Standard
 - Wheel Diameter: 6"
 - Wheel Material: Polyurethane
 - Deck Type: Tread Plate



Model No.	Deck Width"	Deck Length"	Promo Price
ML934	24	36	448.00
ML935	24	48	484.00
ML936	30	60	564.00

TROLLEY

• Durable construction resistant to chipping and peeling • Three convenient handle positions: up, 45° angle and folded down



- Deck Length: 31-3/4"
 - Deck Height: 6" Handle Height: 27"
 - Capacity: 500 lbs.
- Wheel Diameter: 5"
- Wheel Type: Rubber

No.	Price
JH489	159.00
Model	Promo

ERGONOMIC PLATFORM WAGON TRUCK

- Flush deck allows for easy loading/unloading of cargo
- Quality hardwood deck features a 2" x 2" angle iron frame
 - Handle can be raised up to 45" · Fifth wheel design allows for easier manoeuvering
 - Deck Width: 24"
 - Deck Length: 48"



PLATFORM TRUCKS

• All-welded design 14-gauge steel base Two turned down lip and reinforced channels underneath

Double welded sockets

• Removable 1 1/4" chrome handle can be inserted in either end

- Two swivel and two rigid bolted-on casters
 - Deck Width: 30"
 - Deck Length: 48"
 - Caster Placement: Corner Standard

Model No.	Wheel Dia."	Deck Height"	Handle Height"	Cap. Ibs.	Promo Price
WHEEL MA	TERIAL: NY	LON			
MD421	6	9	36	1300	427.00
MD422	8	11	39	1400	463.00
WHEEL MA	TERIAL: PN	EUMATIC			
MD423	8	11	39	1000	421.00

TRIPLE™ TROLLEY

• 3-position handle lets users push, pull or fold flat for space efficient storage

Non-skid surface helps prevent load shifting

5" mark resistant casters give stability over rough surfaces

Durable, structural foam deck won't rust, dent or bend

20-1/2" W x 32-1/2" L x 37-3/4" H

Capacity: 500 lbs. evenly distributed







Model	Promo
No.	Price
MH708	355.00

TILT TRUCKS

- Ideal for transporting and dumping waste, scrap and other bulk materials
- Polyethylene body is mounted on an all-welded steel chassis
- Includes small swivel casters at the front and large fixed wheels at the rear
- Bin Material: Polyethylene





Model No.	Durability	Volume Capacity C	Loading Capacity lbs.	Dimensions L" x W" x H"	Front Wheel Type	Rear Wheel Type	Promo Price
MN980	Light Duty	0.625 cu. yd.	500	57 x 28 x 38	8" Mold-On Rubber	4" Non-Marking Rubber	509.00
MN981	Standard Duty	0.625 cu. yd.	850	57 x 28 x 38	10" Mold-On Rubber	5" Non-Marking Rubber	745.00
MN982	Standard Duty	1.1 cu. yd.	1250	66 x 34 x 43	12" Mold-On Rubber	5" Mold-On Rubber	977.00
MN983	Heavy Duty [*]	1.1 cu. yd.	2000	66 x 34 x 43	12" Mold-On Rubber	5" Mold-On Rubber	1199.00

NO1E

TAPERED WALL POLY BOX TRUCK

- Seamless durable 100% polyethylene bins
- Leakproof and easy to clean
- Bins are mounted on a 3/4" treated plywood undercarriage
- Includes 2 swivel and 2 rigid casters
- Capacity is based on evenly distributed weight
- Stackable for storage

 Caster Plant 	acement: Cor	1		
Model No.	Volume Capacity	Weight Capacity lbs.	Dimensions L" x W" x H"	Promo Price
MN984	9 cu. ft.	500	37 x 26 x 30	302.00

RECEIVING SCALES

- Kg/lbs./oz. modes
- Programmable Auto-Off function
- Removable stainless steel platform
- Zero, tare and kg/lbs./oz. (toggle) keys
- Platform Dimensions: 11-3/4" L x 12-1/4" W
- Not Legal for Trade
- Display Type: LCD
- Manufacturer's Warranty:
- Display Dimensions: 4-1/2"

1 Year " x 1-1/2"	IA559
	Promo

Model	Capacity	Graduations	Promo
No.	lbs./kg		Price
IA559	55 / 25	0.02 lbs. / 10 g	425.00
HX632	110 / 50	0.1 lbs. / 0.05 kg	425.00

TILT TRUCKS

- Sturdy, rotationally-moulded plastic construction ensures easy manoeuvrability and dumping
- Smooth surface is easy to clean and resists pitting and corroding
- Inset wheel and axle design helps prevent damage to surfaces and equipment
- Accepted for use in Canadian food processing facilities
- Bin Material: Polyethylene
- Colour: Black



Model No.	Capa cu. yd.		Overall Dim. L" x W" x H"	Promo Price
MK788	1/2	450	56.75 x 28 x 38.5	842.00
MK789	1	850	72.25 x 33.5 x 43.75	115 <i>7</i> .00

ELECTRONIC DIGITAL WEIGHING SCALES

- Compact design 12-1/2" D x 11-3/4" W x 45/8" H (32 cm x 30 cm x 12 cm)
- Check-weighing function (HI/LO/Target) and a secondary counting function
- Offers four capacities (3, 6, 15, & 30 kg / 6, 12, 30 & 60 lbs.) and four weighing modes (g, kg, lbs., oz.)

Removable stainless steel platform 11 3/4" D x 8 3/4" W

- Platform Dimensions: 11-3/4" L x 8-3/4" W
- Not Legal for Trade



KILOTECH

Model No.	Capacity lbs./kg	Graduations lbs./oz./kg/g	Promo Price
IA989	12 / 6	0.005 / 0.1 / 0.002 / 2	439.00
IA990	30 / 15	0.001 / - / 0.005 / -	439.00
IA991	60 / 30	0.01 / 10 / 0.02 / 0.5	439.00

BLUE CASTERS

- High load capacity, rolls easily and quietly on all floors
- Non-marking, excellent floor protection
- Zinc chrome plated finish provides corrosion resistance
- Elastic rubber tread rejects floor debris
- Wheel Material: Rubber
- Caster Type: Rigid
- Frame Material: Steel
- Bolt Hole Spacing: 2-3/8" x 3-1/8"
- Bolt Hole Size: 3/8"
- Plate Size: 3-3/8" x 4"







ML338

Model No.	Wheel Dia."	Cap. Ibs.	Style	Tread Width"	Overall Height"	Promo Price
MO512*	3	285	Rigid	1-1/4	4-1/4	9.79
MO513*	3	285	Swivel with Brake	1-1/4	4-1/4	14.40
ML334	4	350	Rigid	1-3/8	5	14.00
ML342	4	350	Swivel with Brake	1-3/8	5	19.20
ML338	5	400	Rigid	1-3/8	6	19.20
ML345	5	400	Swivel with Brake	1-3/8	6	26.10

* Roller Bearing

SANDWICH CASTERS

- Smooth rolling and quiet
- Non-marking white nylon bonded to elastic rubber
- · Chrome zinc finish for corrosion resistance
- Double raceway
- Capacity: 440 lbs.
- Wheel Material: Nylon
- Frame Material: Steel
- Tread Width: 1-3/8"
- Bolt Hole Spacing: 3-1/8" x 2-1/3"
- Bolt Hole Size: 5/16"
- Plate Size: 3-1/3" x 4-1/8"
- Swivel Radius: 3-4/5"
- Brake Type: Top Locking





Model	Wheel	Style	Overall	Promo
No.	Dia."		Height"	Price
MN441	4	Swivel	5-1/8	15.60
MN443	4	Swivel with Brake	5-1/8	18.30
MN445	5	Rigid	6-1/8	16.50
MN446	5	Swivel with Brake	6-1/8	20.30

POLYOLEFIN CASTERS

- Rolls easily and quietly on all floors
- Lightweight and economical
- Non-marking, easy to maintain, steam cleanable
- High impact strength
- Capacity: 250 lbs.
- Frame Material: Steel
- Tread Width: 1-1/4"
- Bolt Hole Spacing: 1-3/4" x 2-3/4"
- Bolt Hole Size: 5/16"
- Plate Size: 2-5/8" x 3-3/4"



ML395



Wheel Dia."	Style	Overall Height"	Promo Price
3	Rigid	4-1/2	5.79
3	Swivel	4-1/2	7.69
4	Rigid	5-1/4	7.49
4	Swivel	5-1/4	8.59
5	Rigid	6-1/8	8.79
5	Swivel	6-1/8	10.40
	3 3 4 4 5	Dia." Style 3 Rigid 3 Swivel 4 Rigid 4 Swivel 5 Rigid	Dia." Style Height" 3 Rigid 4-1/2 3 Swivel 4-1/2 4 Rigid 5-1/4 4 Swivel 5-1/4 5 Rigid 6-1/8

MOLD-ON CASTERS

- Molded rubber wheel permanently bonded to spoked cast iron core
- Iron centre gives it strength while the molded rubber offers smooth and quiet operation
- Protects loads and surfaces
- Won't damage warehouse or factory floors
- Wheel Material: Rubber
- Frame Material: Steel
- Tread Width: 2"
- Bolt Hole Spacing: 2-7/8" x 3-1/3"
- Bolt Hole Size: 7/16"
- Plate Size: 4" x 4-1/2"







ML853

Model No.	Wheel Dia."	Cap. Ibs.	Style	Promo Price
ML847	5	400	Rigid	17.90
ML846	5	400	Swivel	22.40
ML850	6	500	Rigid	19.90
ML851	6	500	Swivel with Brake	27.90
MN451	6	500	Butterfly Side	27.30
ML853	8	600	Rigid	28.70
ML852	8	600	Swivel	34.70
MN452	8	600	Butterfly Side	32.60

PNEUMATIC CASTERS

- Four ply pneumatic casters offer smooth and quiet rolling over the roughest surfaces and outdoor terrain
- Shock absorbing properties give the greatest possible protection to both the load and floor
- The "Air cushion" feature will transport the most fragile material and instruments without damage

Not recommended for floors with metal shavings or corrosive chemicals

Model No.	Wheel Dia."	Cap. Ibs.	Style	Tread Width"	Frame Material	Bolt Hole Spacing"	Bolt Hole Size"		Height"	Promo Price
MN221	8	350	Rigid	2	Steel	2-3/4 x 3-3/8	13/32	4 x 4-1/2	10	24.80
MN222	8	350	Swivel	2	Steel	2-3/4 x 3-3/8	13/32	4 x 4-1/2	10	28.80
MN223	10	400	Rigid	3	Steel	2-3/4 x 3-3/8	13/32	4 x 4-1/2	12	31.20
MN224	10	400	Swivel	3	Steel	2-3/4 x 3-3/8	13/32	4 x 4-1/2	12	33.60





YACHT MOPS WITH HANDLE

- Strong durable mops are made with premium cotton yarn
- Wire-bound to handle
- Presoak 12 hours prior to use
- Type: General Use
- Style: Cut
- Material: Cotton
- Handle Length: 54"
- Handle Material: Wood



Model No.	Mop Weight	Promo Price
JM997	8 oz.	12.00
JM994	12 oz.	13.00
JM995	16 oz.	14.00
JM996	20 oz.	15.00

SNAP-2-GO HANDLES

- Economy style mop handle ideal for narrow band mop heads
- Manual release tab
- Handle features plastic connector
- Style: Standard
- Diameter: 1"
- Tip Style: Open Gate
- Attachment Type: Wet Mop
- Colour: Blue



Model No.	Material	Length"	Promo Price
JO280	Fibreglass	54	23.00
JO281	Fibreglass	60	24.00
JN056	Metal	60	1 <i>7</i> .00

GLACIER™ MOPS

- Monofilament nylon yarn
- Non-linting for high gloss floor finish
- Low finish retention for less disposal
- Low mop drag for easy floor finish application

WET

PLANCHER

RMP

- Type: Floor Finishing/Wax
- Style: Loop



Model No.	Mop Weight	Promo Price
JO279	16 oz.	22.00
JN082	20 oz.	24.00
JM902	24 oz.	27.00

MOP BUCKET & WRINGER

• Wringer and bucket setup reduces splashing for a safer and cleaner work environment

Built to accomodate heavy use

 Handles and wide rounded spout facilitate emptying

- Compatible with cleaning carts
- Colour: Yellow
- Bucket Capacity: 9.5 US Gal.(38 Quart)



	The second second
	*
jer e	Promo Price

JG811

Model No.	Wringer Type	Promo Price
JG952	Down Press	115.00
JG811	Side Press	99.95

"WET FLOOR" POP-UP SAFETY CONE

- Bright yellow colour promotes visibility of the safety hazard(s) to help prevent accidents
 - Polyester construction is easy to hand wash and resists damage from oils and various chemical solvents
- Bilingual pictogram is large for improved legibility
- Plastic case and wall mounting hardware included
 Height: 30"
 - Display Type: Upright





JI455	39.99	
Model	Promo	
No.	Price	

BILINGUAL SAFETY FLOOR SIGN

- Durable polypropylene construction
- Message in both English and French
- 12" W x 24" H



Model	Promo	
No.	Price	
JD391	15.99	



WOOD HANDLES

- Multi-purpose handle can be used with push brooms, squeegees, and deck scrubs
- Durable Poplar wood construction
- Style: Standard
- Attachment Type: Broom, Squeegee, Brush

JP511





Model No.	Length"	Diameter"	Tip Style	Promo Price
JP508	54	1-1/8	Tapered	5.00
JP509	60	1-1/8	Tapered	5.35
JP510	54	15/16	ACME Threaded	4.00
JP511	60	15/16	ACME Threaded	6.00
JP512	60	1	Tapered	6.00

RYNO PUSH BROOMS WITH BRACED HANDLE



- Ideal for rough concrete and asphalt
- Assembled broom with a bolt-on, 1-1/8" thick wood handle and broom brace
- Bristle Material: PVC
- Bristle Material: PVC
 Sweep Action: X-Coarse
- Bristle Colour: Orange & Black
- Bristle Length: 3.75"



Model No.	Block Length"	Promo Price
JM912	18	44.00
JM913	24	51.00

RYNO PUSH BROOMS WITH BRACED HANDLE

- Ideal for rough concrete and moving heavier debris
- Assembled broom with a bolt-on, 1-1/8" thick wood handle and broom brace
- Bristle Material: PVC
- Sweep Action: Medium
- Brace Material: Steel
- Bristle Colour: Red & Black
- Block Material: Wood
- Handle Length: 60"
- Bristle Length: 4"



Model No.	Block Length"	Promo Price
JM914	18	37.85
JM915	24	44.60
JM916	36	66.65

LOBBY DUST PAN & BROOM

- Broom and pan connect to be stored as one
- Dust pan has wheels for easy maneuverability
 - Durable plastic pan is wide to easily pick up dust and debris
 - Ergonomic slanted handle allows you to sweep hard to reach places

JH488



Model No. Description		Dimensions L" x W"		Promo Price	
JH488	Dust Pan w/Broom	-	-	••	24.99
JH525	Dust Pan	24	х	12	17.49
JH526	Broom	27	х	9-1/2	8.29

RYNO PUSH BROOMS WITH BRACED HANDLE



- Ideal for rough concrete and moving heavier debris
- Assembled broom with a bolt-on, 1-1/8" thick wood handle and broom brace
- Bristle Material: PVC
- Sweep Action: Stiff
- Block Material: Wood
- Handle Length: 60"
- Bristle Length: 3.75"





JN064

Model No.	Block Length"	Bristle Colour	Promo Price
JN064	18	Green/Black	43.00
JM910	24	Green/Black	51.00
JM911	24	Red/Black	51.00
JM907	36	Blue/Black	75.00

RYNO PUSH BROOMS WITH BRACED HANDLE

- Ideal for warehouse floors
- Assembled broom with a bolt-on, 1-1/8" thick wood handle and broom brace
- Outer trim flagged PVC, inner trim soft PVC
- Sweep Action: Fine
- Handle Tip Style: Tapered
- Bristle Colour: Blue
- Bristle Length: 3.25"



Model No.	Block Length"	Promo Price
JM917	18	44.00
JM918	24	50.00
JN065	36	76.00



Model	Wearstrip	Blade Dim.	Overall	Promo
No.		W" x H"	Length"	Price
NM810	Not Included	19-3/4 x 13	51-3/8	30.95
NM809	Included	19-3/4 x 13-1/8	50-3/4	31.85

POLY SNOW PUSHERS Powder-coated steel handle for added strength • Ergonomic poly D-grip Blade Material: Polypropylene NM811 **AUR** RA TOOLS

Model	Wearstrip	Blade Dim.	Overall	Promo
No.		W" x H"	Length"	Price
NM812	Included	21-1/4 x 9-1/4	50-1/2	27.45
NM811	Not Included	24-1/2 x 10-3/4	54-1/2	32.45

SCOOP SHOVELS



- Perfect for moving and scooping lightweight granulated materials
- Lightweight construction for comfort and productivity
 - Harwood handle with aluminum blade resistant to rust
 - Blade Size: 14" x 18"

AURØRA TOOLS

Model No.	Handle Type	Handle Length"	O.A Length"	Promo Price
TYX063	Straight	45-3/4	63-1/2	44.95
NM985	D-Grip	24-1/2	46-5/8	39.95

BROADCAST SPREADERS WITH STAINLESS STEEL HARDWARE

• Metal gear inside of the gear box

• Stainless steel hardware in the hopper and pivot shaft

Metal control handle


 Rate setting control on handle for precise adjustments

- Easy three-step assembly
- Spread Width: 10'-12'
- Includes: Raincover, screen



Model No.	Load Capacity	Coverage sq.ft.	Pneumatic Tire Size"	Promo Price
NN138	70 lbs.	15000	10	263.00
NN139	125 lbs.	27000	14	376.00

SCRAPERS



NN139



- Handle Material: Ashwood
- Handle Type: Straight
- Handle Length: 48"
- Blade Material: Tempered steel

ND067



Model No.	Series	В	lade		Promo Price
ND067	Nordic™	7	х	5-1/2	26.95
ND040	Alpine™	7	х	6	49.95
ND115	Yukon™	8-1/2	х	6-1/4	62.95
ND115	Yukon™	8-1/2	х	6-1/4	62.



YUKON™ SNOW SHOVEL

- Top-of-the-line industrial grade tools designed for intense and continuous use
 - Blade Material: Steel • Handle Material: Varnished ash wood
 - Handle Type: D-Grip



Model	Blade"	Handle	Promo
No.		Length"	Price
NE312	30 x 12	42-3/4	57.95

HEAVY-DUTY CEILING MOUNT HEATERS



- Automatic fan delay
- Rugged heavy-duty industrial heater
- Ideal for use in storage rooms, workshops, garages, warehousing

Plug Type: Hardwire

Voltage: 240 V

10-5/8" W x 12-1/2" D x 14" H



MATRIX[®]

BTU/F Min.	I Rating Max.	Amperage Min. Max.	Promo Price
: OPEN			
8530	17060	10.41 A 20.83 A	235.00
: CLOSED			
8530	25600	26.5 A 31.3 A	405.00
	Min. E: OPEN 8530 E: CLOSED	E: OPEN 8530 17060 E: CLOSED	Min. Max. Min. Max. E: OPEN 8530 17060 10.41 A 20.83 A E: CLOSED

EA532

MID-CLEAT TRACTION DEVICES

Adjustable strap and replacement cleats provide excellent traction in all conditions

Ideal for workers who regularly travel from outdoors to indoors

Cleat can be flipped over to the top of the foot to prevent slipping or marking floors

Lightweight for all-day comfort

Traction Type: Stud

One Size



IMPACTO

Model No.	Traction Material	Promo Price
SGE001	Steel	29.99 /Pair
SGE002	Brass, Non-Sparking	38.99 /Pair

SGE002

FAN FORCED CONTRACTOR HEATERS

- Built-in thermostat
- Safety high temperature limit
- Built-in handle/cord storage
- Permanently lubricated motor
- 6' heavy-duty cord
- Steel spiral fan brazed to metal sheath elements for maximum heat transfer
- Voltage: 240 V
- Plug Type: #6-30P

EA477



EB100

Model No.	Motor Type	BTU/H Rating	Amperage	Wattage	Promo Price
EA477	Open	19 100	23.34 A	5600	227.00
EB100	Closed	16 380	20 A	4800	179.00

ANTI-SLIP ICE CLEATS

- Special non-slip studs offer excellent traction on ice and snow
- Non-slip flexible ice cleats
- Includes 10 durable spikes
- Made from thermoplastic elastomer
- Flexible up to -40°C
- Traction Material: Steel
- Traction Type: Stud





Boot Not

Included

Boot Not

Included

Model No.	Size	Fits Shoe Size	Promo Price
SEA004	Medium	5-8	11.95/Pair
SEA005	Large	8-11	11.95/Pair
SEA006	X-Large	11-13	11.95/Pair

OSCILLATING TOWER HEATER

- Built-in over heating protection, tip over switch and power indicator light
- Adjustable thermostat
- 2 heat settings (750 W and 1500 W) provide maximum comfort
- Includes fan only setting
- Voltage: 120 V
- Type: Ceramic
- Power cord length: 6'



Model	Dim.	Max. BTU/H	Promo
No.	W"x D" x H"	Rating	Price
EB020	7.4 x 6.9 x 18.5	5200	<i>7</i> 5.55

ANTI-SLIP SPARK-PROOF **ICE CLEATS**

- Non-slip studs offer excellent traction on ice and snow
- Includes 10 durable brass spikes
- Made from thermoplastic elastomer
- Flexible up to -40°C
- Non-slip, heavy-duty, flexible rubber boot
- Traction Material: Brass
- Traction Type: Stud



ZENJTH

Model No.	Size	Fits Shoe Size	Promo Price
SGO246	Medium	5-8	16.95 /Pair
SGO247	Large	8-11	16.95/Pair
SGO248	X-Large	11-13	16.95/Pair



HEAVY-DUTY OUTDOOR STORAGE CONTAINERS

- Thick-walled, durable polyethylene construction
- · Double-walled reinforced lid
 - Molded forklift channels and recessed hand holes

NM948

Model No.	Colour	Capacity cu. ft.	Promo Price
30" L X 24" W X 24" H			
ND337	Yellow	5.5	199.00
ND202	Grey	5.5	199.00
48" L X 24" W X 24" H			
NM947	Yellow	10	299.00
NM948	Grey	10	299.00

STANDARD DUTY BLUE TARPS

Reinforced polypropylene rope sewn in welded hems

Heavy-duty rust-resistant grommets every 3'

• Increased UV resistance for long life

- Water-resistant coating
- 8 x 8 weave density
- Thickness: 4 mils
- Material: Polyethylene



Model No.	Dir	nensi	ons'	Promo Price
NN364	8	х	6	3.79
NN365	10	x	8	6.15
NN366	12	x	10	9.34
NN367	20	х	10	15.50
* F' - '-		ı. l	. 11	

* Finished sizes may vary due to hem allowance

HEAVY-DUTY GREEN TARPS

· Reinforced polypropylene rope sewn in welded hems

Heavy-duty rust-resistant grommets every 35"

Increased UV resistance for long life

- Water-resistant coating
- 14 x 14 high density weave
- Thickness: 9 mils
- Material: Polyethylene



Model No.	Dimensions'			Promo Price
JB567	6	х	8	<i>7</i> .80
JB568	8	х	10	13.13

* Finished sizes may vary due to hem allowance

SALT & SAND CONTAINERS

 Waterproof and lockable which makes it ideal for many other outdoor storage uses aside from storing loose or bagged salt, sand, or ice melter

 It can also hold garden supplies, sporting goods, pool supplies, tools, garbage/recyclables, or anything else you want to safely store

 Constructed of rugged BPA-free UV-resistant polyethylene

 Built-in pockets for forklifts allow the bins to be moved without emptying them

• Capacity: 4.24 cu. ft.

• 21" L x 27" W x 26" H



 Model No.
 Description
 Promo Price

 NO614 NO615
 Yellow Container
 132.00

 JK232
 2L Yellow Polyethylene Scoop
 5.99

HEAVY-DUTY WHITE TARPS



- Reinforced polypropylene rope sewn in welded hems
- Heavy-duty rust-resistant grommets every 3'
- Increased UV resistance for long life
- Water-resistant coating
- 10 x 10 weave density
- Thickness: 6 mils
- Material: Polyethylene

NN387

Model No.	Dimensions'	Promo Price
NN387	12 x 10	13.60
NN388	16 x 12	22.30
NN389	20 x 16	36.80

* Finished sizes may vary due to hem allowance

RUBBER TIE DOWN SETS



 Material: EPDM gives the ability to resist degradation resulting from weathering agents like UV rays and ozone making it perfect weather resistant rubber

Retains its rebound qualities

Rubber Tie Downs Straps resist cracking and rotting

• Durable Zinc plated steel "S" hooks



Model No.	Description	Includes	Promo Price
PF090	10-Pc. Basic	4 x 21"; 2 x 31"; 4 x 41"	21.29
PF091	16-Pc. All-Purpose	2 x 9"; 2 x 15"; 4 x 21"; 4 x 31"; 4 x 41"	28.89
PF092	20-Pc. Professional	10 x 21"; 10 x 41"	40.79